
#### **AVALON PARK**

#### **HOW TO READ THIS REPORT**



# **RESPONSE RATE**

## My School's Response Rate

- Results not reported for schools with a response rate less than 25%.
- · Response rate estimated by dividing the school's April 2019 enrollment by total number of children parents report having at the school.

# SCHOOL RECOMMENDATION

How likely are parents to recommend this school, on a scale of 1 to 10?

My School's Average Score

8.4

27%

# SCHOOL COMMUNITY

**VERY STRONG** 84 My School's Score

How much do you agree with the following statements about your child's school?



The support staff (custodians, clerks, cafeteria staff, security) seem to care about the students The school invites me to meetings and special school events

I know what the important issues are in the school

I have opportunities to participate in making decisions that affect the whole school community

# 

**STRONG** 

NO RESPONSE

%


**77** 19 0 **2** 

# PARENT-TEACHER PARTNERSHIP

My School's Score	83	VERY
iviy scribbi s score	00	V LIV

How much do you agree with the following statements about your child's





A LITTLE

NOT AT ALL

My child will be more successful as an adult because of this teacher(s)

MOSTLY

The teacher(s) lets me know what they are working The teacher(s) contacts me personally to discuss my

child (strengths, weaknesses, etc.) The teacher(s) provides suggestions for how to support my child in school

Network - ISP

#### **MEASURE SCORES**

 Scores are calculated by aggregating the response items in that measure, giving more weight to those reponse items that are harder to agree with.

• Because schools are compared to other schools in the district, performance may be labeled "weak" despite having a majority of positive responses to individual items.

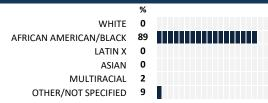
#### SCORE SCALE

80-100 VERY STRONG STRONG

NEUTRAL 20-39 WEAK

0-19 VERY WEAK

# **SURVEYED PARENT RACE**



### **SCHOOL SAFETY**

How much do you agree with the following statements about your child's school ?

School:	
SCALE: COMPLETELY MOSTLY A LITTLE	NOT AT ALL NO RESPONSE
My child is safe going to and from school	77 19 2 0 2 %
My child is safe at school	74 21 0 0 4 %
My child feels like they are part of a community at	
this school	<b>72 21 2 0</b> 4 %
My child's social and emotional needs are met at	
this school	<b>62 32 2 0</b> 4 %
Bullying is NOT a problem at this school	

# **QUALITY OF FACILITIES**

My School's Score	88 VERY STRONG
-------------------	----------------

**57** 23 17 **0** 

How would you rate the quality of the following facilities at your school?



# **ADDITIONAL ITEMS**

How much do you agree with the following statements?								
SCALE: COMPLETELY	MOSTLY	A LITTLE	NOT	AT ALL	N	O RESP	ONSE	
The school's policies and programs reflect the								
diversity of the families in the community Students and parents are treated fairly regardless				6 26	4	0	4	%
of social or cultural background			8	1 17	0	0	2	%
There are many different ways I can be involved					ЩЩ		Ų	
with the school			7	0 21	2	2	4	%



School ID - 609786